

An IATF 16949, ISO9001 and ISO 14001 Certified Company





## **100W POWER TRANSISTOR**

CSD1047 NPN CSB817 PNP



TO-3P Leaded Plastic Package RoHS compliant

TO-3P

## **APPLICATION:**

Audio Power Amplifier and DC to DC Converter

## **ABSOLUTE MAXIMUM RATINGS** (Ta = 25 °C Unless otherwise specified)

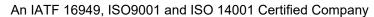
| DESCRIPTION                                    | SYMBOL           | VALUE       | UNIT |
|--|------------------|-------------|------|
| Collector Base Voltage                         | V <sub>CBO</sub> | 160         | V    |
| Collector Emitter Voltage                      | V <sub>CEO</sub> | 140         | V    |
| Emitter Base Voltage                           | V <sub>EBO</sub> | 6           | V    |
| Collector Current                              | lc               | 12          | Α    |
| Base Current                                   | l <sub>B</sub>   | 1           | Α    |
| Total Power Dissipation @ T <sub>C</sub> =25°C | P <sub>TOT</sub> | 100         | W    |
| Maximum Operating Junction Temperature         | Tj               | 150         | °C   |
| Storage Junction Temperature Range             | T <sub>stg</sub> | -55 to +150 | °C   |

## **ELECTRICAL CHARACTERISTICS at** (Ta = 25 °C Unless otherwise specified)

| DESCRIPTION                          | SYMBOL               | TEST CONDITION                           | MIN | TYP. | MAX. | UNIT |
|--------------------------------------|----------------------|--|-----|------|------|------|
| Collector Emitter Sustaining Voltage | Vceo                 | $I_C=10$ mA, $I_B=0$                     | 140 |      |      | V    |
| Collector Cut off Current            | Ісво                 | V <sub>CB</sub> = 80V, I <sub>E</sub> =0 |     |      | 100  | μΑ   |
| Emitter Cut Off Current              | I <sub>EBO</sub>     | $V_{EB}$ =5 $V$ , $I_{C}$ =0             |     |      | 100  | μΑ   |
| DC Current Gain                      | h <sub>FE1</sub>     | $V_{CE}$ =5 $V$ , $I_{C}$ = 1.0 $A$      | 70  |      | 200  |      |
|                                      | h <sub>FE2</sub>     | $V_{CE}$ =5 $V$ , $I_{C}$ = 6.0 $A$      | 20  |      |      |      |
| Collector Emitter Saturation Voltage | V <sub>CE(sat)</sub> | Ic=5A, I <sub>B</sub> =0.5A              |     |      | 1.5  | ٧    |
| Base Emitter Saturation Voltage      | V <sub>BE(sat)</sub> | Ic=5A, I <sub>B</sub> =0.5A              |     |      | 1.5  | V    |
| Transition Frequency                 | f <sub>T</sub>       | $V_{CE} = 5V, I_{C} = 0.5A$              | 5   |      |      | MHz  |

CSD1047\_CSB817 Rev2 10062020EM



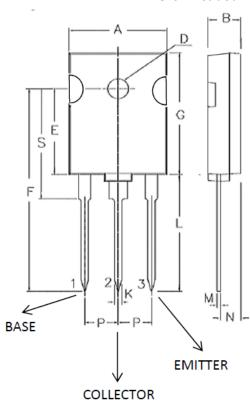






# Package details

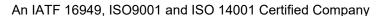
## **TO-3P Leaded Plastic Package**



| DIM | MIN   | MAX   |
|-----|-------|-------|
| Α   | 15.20 | 15.80 |
| В   | 4.90  | 5.10  |
| D   | 3.90  | 4.10  |
| E   | 14.20 | 14.80 |
| F   | 28.20 | 30.50 |
| G   | 19.50 | 19.80 |
| K   | 1.00  | 1.30  |
| L   | 14.10 | 17.50 |
| M   | 0.40  | 0.60  |
| N   | 2.50  | 2.75  |
| P   | 5.21  | 5.72  |
| S   | 18.25 | 19.25 |

(ALL DIMENSIONS IN MM)









# Recommended Product Storage Environment for Discrete Semiconductor Devices

This storage environment assumes that the Diodes and transistors are packed properly inside the original packing supplied by CDIL.

- · Temperature 5 °C to 30 °C
- · Humidity between 40 to 70 %RH
- · Air should be clean.
- · Avoid harmful gas or dust.
- · Avoid outdoor exposure or storage in areas subject to rain or water spraying.
- · Avoid storage in areas subject to corrosive gas or dust. Product shall not be stored in areas exposed to direct sunlight.
- · Avoid rapid change of temperature.
- · Avoid condensation.
- · Mechanical stress such as vibration and impact shall be avoided.
- · The product shall not be placed directly on the floor.
- The product shall be stored on a plane area. They should not be turned upside down. They should not be placed against the wall.

#### **Shelf Life of CDIL Products**

The shelf life of products is the period from product manufacture to shipment to customers. The product can be unconditionally shipped within this period. The period is defined as 2 years.

If products are stored longer than the shelf life of 2 years the products shall be subjected to quality check as per CDIL quality procedure.

The products are further warranted for another one year after the date of shipment subject to the above conditions in CDIL original packing.

#### Floor Life of CDIL Products and MSL Level

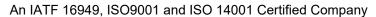
When the products are opened from the original packing, the floor life will start.

For this, the following JEDEC table may be referred:

| JEDEC MSL Level |                    |                 |  |  |
|-----------------|--------------------|-----------------|--|--|
| Level           | Time               | Condition       |  |  |
| 1               | Unlimited          | ≤30 °C / 85% RH |  |  |
| 2               | 1 Year             | ≤30 °C / 60% RH |  |  |
| 2a              | 4 Weeks            | ≤30 °C / 60% RH |  |  |
| 3               | 168 Hours          | ≤30 °C / 60% RH |  |  |
| 4               | 72 Hours           | ≤30 °C / 60% RH |  |  |
| 5               | 48 Hours           | ≤30 °C / 60% RH |  |  |
| 5a              | 24 Hours           | ≤30 °C / 60% RH |  |  |
| 6               | Time on Label(TOL) | ≤30 °C / 60% RH |  |  |

CSD1047\_CSB817 Rev2 10062020EM









#### **Customer Notes**

#### **Component Disposal Instructions**

- 1. CDIL Semiconductor Devices are RoHS compliant, customers are requested to please dispose as per prevailing Environmental Legislation of their Country.
- 2. In Europe, please dispose as per EU Directive 2002/96/EC on Waste Electrical and Electronic Equipment (WEEE).

#### Disclaimer

The product information and the selection guides facilitate selection of the CDIL's Semiconductor Device(s) best suited for application in your product(s) as per your requirement. It is recommended that you completely review our Data Sheet(s) so as to confirm that the Device(s) meet functionality parameters for your application. The information furnished in the Data Sheet and on the CDIL Web Site/CD are believed to be accurate and reliable. CDIL however, does not assume responsibility for inaccuracies or incomplete information. Furthermore, CDIL does not assume liability whatsoever, arising out of the application or use of any CDIL product; neither does it convey any license under its patent rights nor rights of others. These products are not designed for use in life saving/support appliances or systems. CDIL customers selling these products (either as individual Semiconductor Devices or incorporated in their end products), in any life saving/support appliances or systems or applications do so at their own risk and CDIL will not be responsible for any damages resulting from such sale(s).

CDIL strives for continuous improvement and reserves the right to change the specifications of its products without prior notice.



**Continental Device India Pvt. Limited** 

C-120 Naraina Industrial Area, New Delhi 110 028, India. Telephone +91-11-2579 6150, 4141 1112 Fax +91-11-2579 5290, 4141 1119

email@cdil.com www.cdil.com CIN No. U32109DL1964PTC004291

CSD1047\_CSB817 Rev2 10062020EM