

An IATF 16949, ISO9001 and ISO 14001 Certified Company





# 3 Amp SURFACE MOUNT SCHOTTKY BARRIER RECTIFIER



SS32 ~ S300

DO-214AA (SMB) Surface Mount Plastic Package RoHS compliant

DO-214AA (SMB)

Polarity: Colour band denotes cathode end

### **APLLICATION:**

For use in Low Voltage, High Frequency Inverters, Free Wheeling Diodes and Polarity Protection.

### **ABSOLUTE MAXIMUM RATINGS** (Ta = 25 °C Unless otherwise specified)

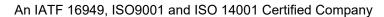
ADSOLUTE MAXIMUM NATINGS (1a - 25 C Offices office)										
PARAMETER	SYMBOL	SS32	SS33	SS34	SS35	SS36	SS38	SS39	SS300	UNIT
Maximum Peak Repetitive Reverse Voltage	$V_{RRM}$	20	30	40	50	60	80	90	100	V
Maximum RMS Voltage	$V_{RMS}$	14	21	28	35	42	56	64	71	V
Maximum DC Blocking Voltage	$V_{DC}$	20	30	40	50	60	80	90	100	V
Maximum Average Forward Rectified Current 0.375" (9.5mm) Lead Length at T <sub>L</sub> =75°C		3.0					Α			
Peak Forward Surge Current 8.3ms single half sine-wave superimposed on rated load	I <sub>FSM</sub>	80						Α		
Maximum Instantaneous Forward Voltage at I <sub>F</sub> =3.0A	V <sub>F</sub> <sup>1</sup>	0.50 0.70 0.85					V			
Maximum DC Reverse Current T <sub>a</sub> =25°C	, 1	0.5							mA	
at Rated DC Blocking Voltage T <sub>a</sub> =100°C	I <sub>R</sub> 1	20								
Thermal Resistance Junction to	D 2	TYP 55							°C/W	
Ambient	$R_{th (j-a)}^{2}$	TYP 17							°C/W	
Operating Junction Temperature Range	T <sub>j</sub>	-55 to +125					°C			
Storage Temperature Range	T <sub>stg</sub>	-55 to +150			°C					

### Notes:

- 1. Pulse Test With PW=300ms, 1% Duty Cycle.
- 2. Mounted on PCB with 0.30" x 0.30" (8.0 x 8.0 mm) Copper Pad Area

SS32 - S300 Rev01 07122020E



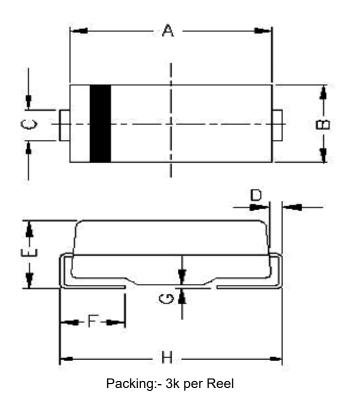






## **PACKAGE DETAIL**

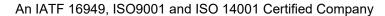
## DO-201AA (SMB) Plastic Package



DIM	MIN	MAX		
А	4.06	4.57		
В	3.30	3.94		
С	1.96	2.11		
D	0.152	0.305		
Е	2.13	2.44		
F	0.76	1.52		
G	0.102	0.203		
Н	5.21	5.59		

Dimensions are in mm









# Recommended Product Storage Environment for Discrete Semiconductor Devices

This storage environment assumes that the Diodes and transistors are packed properly inside the original packing supplied by CDIL.

- · Temperature 5 °C to 30 °C
- · Humidity between 40 to 70 %RH
- · Air should be clean.
- · Avoid harmful gas or dust.
- · Avoid outdoor exposure or storage in areas subject to rain or water spraying .
- · Avoid storage in areas subject to corrosive gas or dust. Product shall not be stored in areas exposed to direct sunlight.
- · Avoid rapid change of temperature.
- · Avoid condensation.
- · Mechanical stress such as vibration and impact shall be avoided.
- · The product shall not be placed directly on the floor.
- The product shall be stored on a plane area. They should not be turned upside down. They should not be placed against the wall.

### **Shelf Life of CDIL Products**

The shelf life of products is the period from product manufacture to shipment to customers. The product can be unconditionally shipped within this period. The period is defined as 2 years.

If products are stored longer than the shelf life of 2 years the products shall be subjected to quality check as per CDIL quality procedure.

The products are further warranted for another one year after the date of shipment subject to the above conditions in CDIL original packing.

### Floor Life of CDIL Products and MSL Level

When the products are opened from the original packing, the floor life will start.

For this, the following JEDEC table may be referred:

JEDEC MSL Level					
Level	Time	Condition			
1	Unlimited	≤30 °C / 85% RH			
2	1 Year	≤30 °C / 60% RH			
2a	4 Weeks	≤30 °C / 60% RH			
3	168 Hours	≤30 °C / 60% RH			
4	72 Hours	≤30 °C / 60% RH			
5	48 Hours	≤30 °C / 60% RH			
5a	24 Hours	≤30 °C / 60% RH			
6	Time on Label(TOL)	≤30 °C / 60% RH			

SS32 - S300 Rev01 07122020E



An IATF 16949, ISO9001 and ISO 14001 Certified Company





### **Customer Notes**

### **Component Disposal Instructions**

- 1. CDIL Semiconductor Devices are RoHS compliant, customers are requested to please dispose as per prevailing Environmental Legislation of their Country.
- 2. In Europe, please dispose as per EU Directive 2002/96/EC on Waste Electrical and Electronic Equipment (WEEE).

### Disclaimer

The product information and the selection guides facilitate selection of the CDIL's Semiconductor Device(s) best suited for application in your product(s) as per your requirement. It is recommended that you completely review our Data Sheet(s) so as to confirm that the Device(s) meet functionality parameters for your application. The information furnished in the Data Sheet and on the CDIL Web Site/CD are believed to be accurate and reliable. CDIL however, does not assume responsibility for inaccuracies or incomplete information. Furthermore, CDIL does not assume liability whatsoever, arising out of the application or use of any CDIL product; neither does it convey any license under its patent rights nor rights of others. These products are not designed for use in life saving/support appliances or systems. CDIL customers selling these products (either as individual Semiconductor Devices or incorporated in their end products), in any life saving/support appliances or systems or applications do so at their own risk and CDIL will not be responsible for any damages resulting from such sale(s).

CDIL strives for continuous improvement and reserves the right to change the specifications of its products without prior notice.



CDIL is a registered trademark of

### **Continental Device India Pvt. Limited**

SS32 - S300 Rev01 07122020E