



SILICON PLANAR POWER DARLINGTON TRANSISTORS



TIP142T NPN TIP147T PNP

TO-220 Leaded Plastic Package RoHS compliant

TO-220

APPLICATION: For use in Power Linear and Switching Applications

ABSOLUTE MAXIMUM RATINGS (Ta = 25 °C Unless otherwise specified)

PARAMETER	SYMBOL	VALUE	UNIT
Collector Base Voltage	V_{CBO}	100	V
Collector Emitter Voltage	V_{CEO}	100	V
Emitter Base Voltage	V_{EBO}	5.0	V
Collector Current	I _C	10	Α
Collector Peak Current (Repetitive)	I _{CM}	20	Α
Base Current	I _B	0.5	Α
Power Dissipation @ Tc=25°C	P _{tot}	80	W
Operating and Storage Junction Temperature Range	T _j , T _{stg}	-65 to+150	°C

THERMAL RESISTANCES

Junction to Case	R _{th} (i.e.)	1.56	°C/W

ELECTRICAL CHARACTERISTICS at (Ta = 25 °C Unless otherwise specified)

PARAMETER	SYMBOL	TEST CONDITION	VALUE			UNIT	
PARAMETER	STWIBOL	TEST CONDITION	MIN	TYP	MAX	ONT	
Collector Cut Off Current	I _{CBO}	V_{CB} =100V, I_{E} =O			1.0	mA	
Collector Cut Off Current	I _{CEO}	V_{CE} =50V, I_{B} =0			2.0	mA	
Emitter Cut Off Current	I _{EBO}	V_{EB} =5 V , I_{C} =0			2.0	mA	
Collector Emitter (sus) voltage	V _{CEO} ¹	I_C =30mA, I_B =0	100			V	
Collector Emitter Seturation Voltage	V 1	I_C =5A, I_B =10mA			2.0	V	
Collector Emitter Saturation Voltage	V _{CE (sat)} 1	I _C =10A, I _B =40mA			3.0	V	
Base Emitter on Voltage	V _{BE (on)} 1	$I_C=10A$, $V_{CE}=4V$			3.0	V	
DC Current Gain	h _{FE} 1	$I_C=5A$, $V_{CE}=4V$	1000				
DC Current Gain		$I_C=10A$, $V_{CE}=4V$	500				
SWITCHING TIME							
Turn on time	t _{on}	Ic=10A, I _{B1} =I _{B2} = - 40mA,		0.9		μs	
Turn off time	t _{off}	$R_L=3W$		4.0		μs	

Note:

1. Pulsed: Pulse duration =200µs, Duty Cycle=1.5%

TIP142T_147T Rev02 06112020E



Continental Device India Pvt. Limited

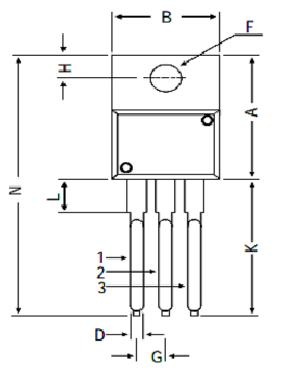
An IATF 16949, ISO9001 and ISO 14001 Certified Company

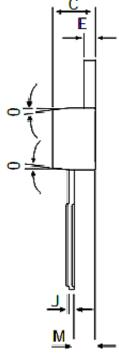




PACKAGE DETAIL

TO-220 Plastic Package

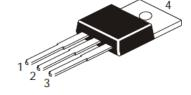




DIM	MIN	MAX	
Α	14.42	16.51	
В	9.63	10.67	
С	3.56	4.83	
D		0.90	
Е	1.15	1.40	
F	3.75	3.88	
G	2.29	2.79	
Н	2.54	3.43	
J		0.56	
K	12.70	14.73	
L	2.80	4.07	
М	2.03	2.92	
N		31.24	
0	7 DEG		

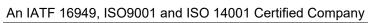
PIN CONFIGURATION

- 1. BASE
- 2. COLLECTOR
- 3. EMITTER
- 4. COLLECTOR





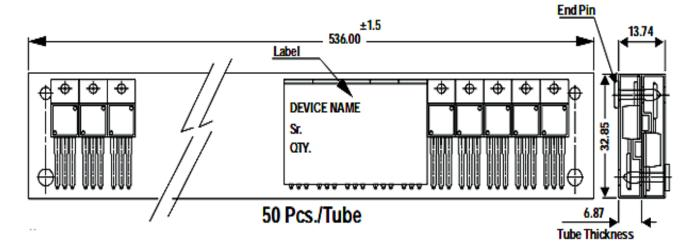
Continental Device India Pvt. Limited



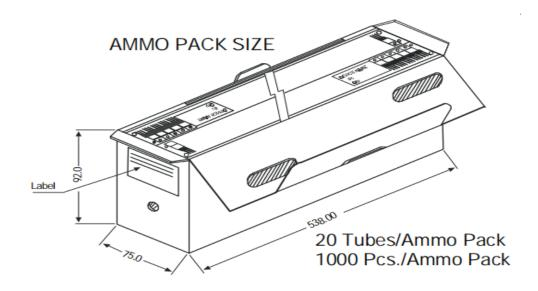




TO-220 Tube Packing



All Dimensions in mm



Packing Detail

PACKAGE	STANDARD PACK		INNER CARTON BOX		OUTER CARTON BOX		
	Details	Net Weight/Qty	Size	Qty	Size	Qty	G-Wt
TO-220		396 gm/200 pcs			17"×15"×135"	16.0K	36 kgs
	50 pcs/tube	120 gm/50 pcs	35"x37"x21.5"	1.0K	19"×19"×19"	10.0K	29 kgs





Recommended Product Storage Environment for Discrete Semiconductor Devices

This storage environment assumes that the Diodes and transistors are packed properly inside the original packing supplied by CDIL.

- · Temperature 5 °C to 30 °C
- · Humidity between 40 to 70 %RH
- · Air should be clean.
- · Avoid harmful gas or dust.
- · Avoid outdoor exposure or storage in areas subject to rain or water spraying .
- · Avoid storage in areas subject to corrosive gas or dust. Product shall not be stored in areas exposed to direct sunlight.
- · Avoid rapid change of temperature.
- · Avoid condensation.
- · Mechanical stress such as vibration and impact shall be avoided.
- · The product shall not be placed directly on the floor.
- The product shall be stored on a plane area. They should not be turned upside down. They should not be placed against the wall.

Shelf Life of CDIL Products

The shelf life of products is the period from product manufacture to shipment to customers. The product can be unconditionally shipped within this period. The period is defined as 2 years.

If products are stored longer than the shelf life of 2 years the products shall be subjected to quality check as per CDIL quality procedure.

The products are further warranted for another one year after the date of shipment subject to the above conditions in CDIL original packing.

Floor Life of CDIL Products and MSL Level

When the products are opened from the original packing, the floor life will start.

For this, the following JEDEC table may be referred:

JEDEC MSL Level					
Level	Time	Condition			
1	Unlimited	≤30 °C / 85% RH			
2	1 Year	≤30 °C / 60% RH			
2a	4 Weeks	≤30 °C / 60% RH			
3	168 Hours	≤30 °C / 60% RH			
4	72 Hours	≤30 °C / 60% RH			
5	48 Hours	≤30 °C / 60% RH			
5a	24 Hours	≤30 °C / 60% RH			
6	Time on Label(TOL)	≤30 °C / 60% RH			

TIP142T_147T Rev02 06112020E







Customer Notes

Component Disposal Instructions

- 1. CDIL Semiconductor Devices are RoHS compliant, customers are requested to please dispose as per prevailing Environmental Legislation of their Country.
- 2. In Europe, please dispose as per EU Directive 2002/96/EC on Waste Electrical and Electronic Equipment (WEEE).

Disclaimer

The product information and the selection guides facilitate selection of the CDIL's Semiconductor Device(s) best suited for application in your product(s) as per your requirement. It is recommended that you completely review our Data Sheet(s) so as to confirm that the Device(s) meet functionality parameters for your application. The information furnished in the Data Sheet and on the CDIL Web Site/CD are believed to be accurate and reliable. CDIL however, does not assume responsibility for inaccuracies or incomplete information. Furthermore, CDIL does not assume liability whatsoever, arising out of the application or use of any CDIL product; neither does it convey any license under its patent rights nor rights of others. These products are not designed for use in life saving/support appliances or systems. CDIL customers selling these products (either as individual Semiconductor Devices or incorporated in their end products), in any life saving/support appliances or systems or applications do so at their own risk and CDIL will not be responsible for any damages resulting from such sale(s).

CDIL strives for continuous improvement and reserves the right to change the specifications of its products without prior notice.



CDIL is a registered trademark of

Continental Device India Pvt. Limited

C-120 Naraina Industrial Area, New Delhi 110 028, India.

Telephone +91-11-2579 6150, 4141 1112 Fax +91-11-2579 5290, 4141 1119

email@cdil.com www.cdil.com

CIN No. U32109DL1964PTC004291

TIP142T_147T Rev02 06112020E